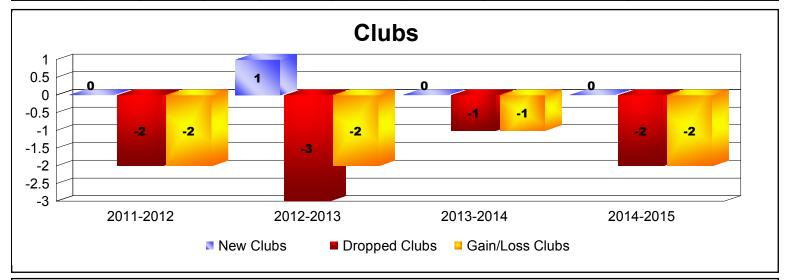
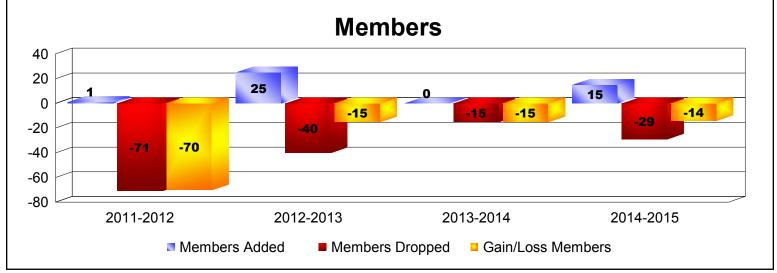
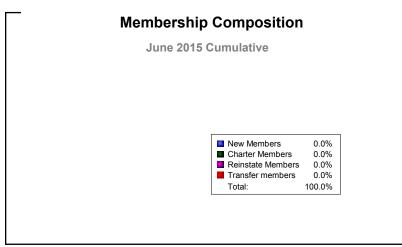
**Disbanded Districts**As of June 2015 Cumulative

Year	New Clubs	Dropped Clubs	Gain/ Loss Clubs	New Members	Charter Members	Reinstate Members	Transfer Members	Total Member Added	Total Members Dropped	Gain/ Loss Members
2011-2012	0	-2	-2	0	0	1	0	1	-71	-70
2012-2013	1	-3	-2	0	21	4	0	25	-40	-15
2013-2014	0	-1	-1	0	0	0	0	0	-15	-15
2014-2015	0	-2	-2	0	1	14	0	15	-29	-14
Average	0	-2	-2	0	6	5	0	10	-39	-29









MBR0065 Page 1 of 1 9/15/2016 10:46:17AM